

<u>OUTPUT</u> 0.5 TO 4.5V RATIOMETRIC SUPPLY CURRENT 12mA TYP. 20mA MAX.

CABLE: 0.2mm², O/A SCREEN, PUR JACKET — SUPPLIED WITH 50cm OR REQUIRED LENGTH IN cm (15000cm MAX). STANDARD 3—CORE: JACKET Ø4mm BLACK e.g. 'L50' OPTIONAL 5-CORE: JACKET Ø4.6mm BLUE e.g. 'LQ50'

CABLE/CONNECTOR* CONNECTIONS; 3 CORE 5 CORE CONNECTOR

SCREEN

ELECTRICAL OPTIONS/ SPECIFICATIONS

RED RED ORG :1 +SENSE (5-WIRE ONLY) :3 BLACK **BLACK** 0V GRY -SENSE (5-WIRE ONLY) WHITE WHITE OUTPUT

:4

*CONNECTORS; MAXIMUM CONDUCTOR CROSS SECTION 0.75mm² RANGE OF DISPLACEMENT FROM 0-16° TO 0-160° e.g.76°,

BODY

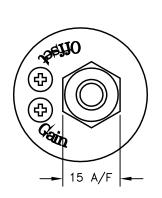
IN INCREMENTS OF 1°.

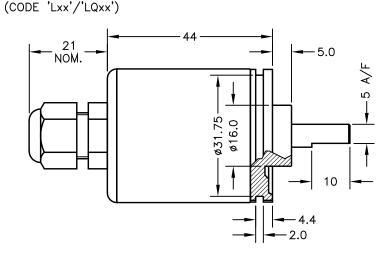
BODY MATERIAL: - STAINLESS STEEL. FLANGE BASE MATERIAL: - STAINLESS STEEL SERVO MOUNT MATERIAL:- STAINLESS STEEL.

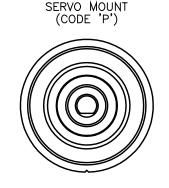
FURTHER OPTIONS:

SCREEN

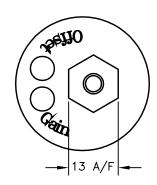
SPRING RETURN (CODE 'N') AVAILABLE UP TO $\pm 50^{\circ}$ CALIBRATED OUTPUT, PHYSICAL STOPS $\pm 55^{\circ}$ NOTE STANDARD DEVICE HAS NO STOPS.





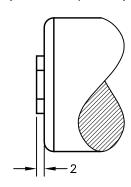


GAIN AND OFFSET ADJUSTMENTS SEALED (CODE 'Y')



IP67 SHORT CABLE GLAND – AXIAL (CODE 'Mxx'/'MQxx')

IP67 CABLE GLAND



NOTE:- READ INSTALLATION SHEET X500-19 FOR FULL INSTRUCTIONS FOR USE.

ATEX / IECEX APPROVED TO

€ II 1G

Ex ia IIC T4 Ga (Ta= -40° to +80°C)

Ui 11.4V, li 0.2A, Pi 0.51W

APPROVED FOR USE IN CONJUNCTION WITH A GALVANICALLY ISOLATED BARRIER.

NOTE: APPROVAL ONLY APPLIES AT NORMAL ATMOSPHERIC PRESSURE!

E	li 0.2A WAS 0.46A - RAN266	PDM
F	ADDITIONAL DIMS/VIEWS ADDED.	PDM
G	DISP. 16 TO 160° WAS 20 TO 160° RAN442	PDM
Н	APPROVAL STANDARDS UPDATED - RAN465.	PDM
J	5-CORE OPTION ADDED ~ RAN1102	PDM
K	RANGE NOTE AMENDED ~ RAN1200	PDM

DRAWINGS NOT TO BE CHANGED WITHOUT REFERENCE TO THE CHANGE PROCEDURE. CHANGES TO PARTS USED IN INTRINSICALLY SAFE PRODUCT MUST BE APPROVED BY THE AUTHORISED PERSON THIS IS AN UNCONTROLLED PRINT AND WILL NOT BE UPDATED.



Е	21/04/10	٠ ـ	CHECKED BY	
F	06/07/11	((()) ((RDS	X.X ±0.2 X.XX ±0.1
G	07/11/13)		DIMS mm
Н	11/03/14	DESCRIPTIO	N	
J	27/04/17	X500 INTRINSICALLY SAFE ROTARY SENSOR		
Κ	11/09/17			
SCALE 10mm		DRAWING NUMBER	X500-11	REV K

SHEET 1 OF 1