

# LIPS® H118 SHORT STROKE SLIM-LINE LINEAR POSITION SENSOR

## INTRINSICALLY SAFE FOR HAZARDOUS DUST ATMOSPHERES

- Intrinsically safe for Gas and Dust to:
   Class I, Zone 0 Ex ia/ AEx ia
- Non-contacting inductive technology to eliminate wear
- Travel set to customer's requirement
- · Compact 19 mm diameter body
- High durability and reliability
- High accuracy and stability
- Sealing to IP67

As a leading designer and manufacturer of linear, rotary, tilt and intrinsically safe position sensors, Positek<sup>®</sup> has the expertise to supply a sensor to suit a wide variety of applications.

Our intrinsically safe H118 LIPS® (Linear Inductive Position Sensor) incorporates electronics system EX06 which is CSA approved for use in potentially explosive gas/vapour and dust atmospheres. The H118 is designed for a wide range of industrial applications and is ideal for OEMs seeking good sensor performance in situations where a small diameter, short-bodied sensor is required for operation in hazardous The unit is compact and space-efficient, being responsive along almost its entire length, and like all Positek® sensors provides a linear output proportional to travel. Each unit is supplied with the output calibrated to the travel required by the customer, from 2 to 50mm and with full EMC protection built in.

Overall performance, repeatability and stability are outstanding over a wide temperature range.

The sensor has a compact 19mm diameter stainless steel body, is easy to install and set up. The stainless steel mounting flange has two 3.2 mm by 30 degree wide slots on a 25 mm pitch. The stainless steel plunger can be supplied free or captive, with female M4 thread, or springloaded with a ball end. The H118 also offers a range of mechanical options, environmental sealing is to IP67.



#### **SPECIFICATION**

Dimensions
Body diameter 19 mm

Body Length: Dependant on calibrated travel

Calibrated travel

 2 mm to 10 mm
 78 mm

 11 mm to 20 mm
 88 mm

 21 mm to 30 mm
 98 mm

 31 mm to 50 mm
 118 mm

 Plunger
 Ø 6mm

For full mechanical details see drawing H118-11

Power Supply+5V dc nom.  $\pm$  0.5V, 10mA typ 20mA maxOutput Signal0.5-4.5V dc ratiometric, Load: 5kΩ min.

Independent Linearity ≤ ± 0.25% FSO @ 20°C

≤ ± 0.1% FSO @ 20°C\* available upon request.

\*Sensors with calibrated travel of 10 mm and above.

Temperature Coefficients  $< \pm 0.01\%$  °C Gain &  $< \pm 0.01\%$ FS/°C Offset

Frequency Response > 10 kHz (-3dB)
Resolution Infinite
Noise < 0.02% FSO
Intrinsic Safety Class I, Zone 0

Ex ia IIC T4 (Ta= -40°C to 80°C) AEx ia IIC T4 (Ta= -40°C to 80°C) AEx ia D IIIC T93°C (Ta = -40°C to +80°C)

Approval only applies to the specified ambient temperature range and atmospheric conditions in the range 0.80 to 1.10 Bar, oxygen  $\leq$  21%

Sensor Input Parameters Ui: 11.4V, Ii: 0.20A, Pi: 0.51W.

(connector option/s) Ci: 1.16µF, Li: 50µH

(cable option/s) Ci: 1.36µF, Li: 710µH with 1km max. cable

**Environmental Temperature Limits** 

Operating  $-40^{\circ}\text{C to } +80^{\circ}\text{C}$ Storage  $-40^{\circ}\text{C to } +125^{\circ}\text{C}$ 

Sealing IP67

 EMC Performance
 EN 61000-6-2, EN 61000-6-3

 Vibration
 IEC 68-2-6: 10 g

 Shock
 IEC 68-2-29: 40 g

 MTBF
 350,000 hrs 40°C Gf

**Drawing List** 

H118-11 Sensor Outline

Drawings, in AutoCAD® dwg or dxf format, available on request.

Do you need a position sensor made to order to suit a particular installation requirement or specification? We'll be happy to modify any of our designs to suit your needs - please contact us with your requirements.









# LIPS® H118 SHORT STROKE SLIM-LINE LINEAR POSITION SENSOR

### INTRINSICALLY SAFE FOR HAZARDOUS DUST ATMOSPHERES

**CALIBRATED TRAVEL:** 

following output options;

50mm (e.g. 36mm).

Standard:

Reverse:

Intrinsically safe equipment is defined as "equipment which is incapable of releasing sufficient electrical or thermal energy under normal or abnormal conditions to cause ignition of a specific hazardous atmosphere mixture in its most easily ignited concentration."

#### CSA approved to:

Class I, Zone 0 Ex ia IIC T4 (Ta =  $-40^{\circ}$ C to  $+80^{\circ}$ C) AEx ia IIC T4 (Ta =  $-40^{\circ}$ C to  $+80^{\circ}$ C) AEx ia D IIIC T93°C (Ta =  $-40^{\circ}$ C to  $+80^{\circ}$ C)

Designates the sensor as belonging to; Class I, Zone 0: can be used in areas with continuous, long or frequent periods of exposure to hazardous gas or dust.

#### Gas:

Protection class ia IIC, denotes intrinsically safe for  $\,$  Zones 0, 1 & 2 and  $\,$  IIA, IIB and IIC explosive gases.

Temperature class T4: maximum sensor surface temperature under fault conditions 135°C.

#### Dust:

T93°C: maximum sensor surface temperature under fault conditions 93°C.

Ambient temperature range extended to -40°C to +80°C.

It is imperative Positek® intrinsically safe sensors be used in conjunction with a galvanic barrier to meet the requirements of the product certification. The Positek G005 Galvanic Isolation Amplifier is purpose made for Positek IS sensors making it the perfect choice. Refer to the G005 datasheet for product specification and output configuration options.

### Safety Parameters:-

Ui: 11.4V, Ii: 0.20A, Pi: 0.51W

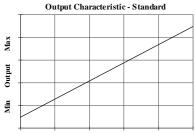
Ci =  $1.36\mu$ F\* Li =  $710\mu$ H\* (cable option/s) Ci =  $1.16\mu$ F Li =  $50\mu$ H (connector option/s)

Sensors can be installed with a maximum of 1000m of cable. Cable characteristics must not exceed:-

Capacitance:  $\leq$  200 pF/m for max. total of: 200 nF. Inductance:  $\leq$  660 nH/m for max. total of: 660  $\mu$ H

For cable lengths exceeding 10 metres a five wire connection is recommended to eliminate errors introduced by cable resistance and associated temperature coefficients.

 $\mbox{CSA}$  approved sensors suitable for gas (G series) applications, are also available from Positek.

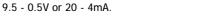


Retracted Linear Displacement Extended



# www.positek.com sales@positek.com Tel: +44(0)1242 820027 fax: +44(0)1242 820615 Positek Ltd, Andoversford Industrial Estate, Cheltenham GL54 4LB U.K.

For further information please contact:



Factory set to any length from 0-2mm to 0-

CONNECTOR/CABLE OPTIONS

**ELECTRICAL INTERFACE OPTIONS** 

Connector - M8 IEC 60947-5-2 IP67 Cable<sup>†</sup> with M8 gland IP67

0.5 - 9.5V or 4 - 20mA.

<sup>†</sup>Three core (black jacket) or five core (blue jacket) cable options available. Cable length >50 cm – please specify length in cm up to 15000 cm max. We recommend all customers refer to the 3 or 5-Wire Mode Connection

TABLE OF OPTIONS

The Positek® G005 Galvanic Isolation Amplifier is available with the

PUSH ROD OPTIONS: – standard retained with M4x0.7 female thread Sprung loaded (spring supplied loose), Dome end (sprung loaded) or Free



<sup>\*</sup>Figures for 1km cable where: Ci = 200pF/m & Li = 660nH/m



# Three or Five-Wire Mode Connection

### FOR INTRINSICALLY SAFE SENSORS IN HAZARDOUS ATMOSPHERES

The aim of this document is to help readers who do not understand what is meant by three or five wire modes of connection between the galvanic isolation amplifier and sensor, and the factors behind them. It is by no means an in-depth technical analysis of the subject.

Whether opting for a pre-wired Positek® Intrinsically Safe sensor or one with a connector, choosing the right mode of connection and cable to suit the application requires careful consideration.

Interconnecting cables are not perfect conductors and offer resistance to current flow, the magnitude of resistance<sup>†</sup> depends on conductors resistivity, which changes with temperature, cross sectional area<sup>‡</sup> and length. If the voltage were to be measured at both ends of a length of wire it would be found they are different, this is known as volts drop. Volts drop changes with current flow and can be calculated using Ohm's law, it should be noted that volts drop occurs in both positive and negative conductors. The effects of volts drop can be reduced by increasing the conductors cross sectional area, this does not however eliminate the effects due to temperature variation. There are instances where large cross-section cables are not practical; for example most standard industrial connectors of the type used for sensors have a maximum conductor capacity of 0.75mm², copper prices and ease of installation are other considerations.

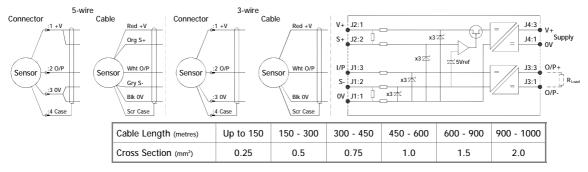
This is important because the effects of volts drop can significantly alter the perceived accuracy of the sensor which is ratiometric i.e. the output signal is directly affected by the voltage across the sensor. Changes in temperature will also be seen as gain variation in the sensor output.

Three wire mode connections are common and are suitable in most cases with short or moderate cable runs. Applications that do not require a high degree of accuracy but have cable runs, say in excess of 10m, volts drop can reduced by introducing a terminal box close to the sensor and using a larger cross-section cable for a majority of the cable run. Sensors supplied with three core cable are calibrated with the cable fitted which largely eliminates errors due to conductor resistance at room temperature however, as mentioned above, small gain errors due to temperature fluctuations should be expected.

Five wire mode connections have significant benefits as losses in the positive and negative conductors are compensated for by the galvanic isolation amplifier which can 'sense' the voltage across the sensor and dynamically adjust the output voltage so that the voltage across the sensor is correct. The effects of cable resistance and associated temperature coefficients are eliminated allowing for smaller conductors than a three wire connection for the same cable run. The amplifier can compensate for up to  $15\Omega$  per conductor with a current flow of 15mA, which is more than adequate for 150m of  $0.25\text{mm}^2$  cable, longer lengths will require larger conductors.

For this reason Positek® recommends five wire connections for cable lengths exceeding 10 metres in 0.25 mm² cable to preserve the full accuracy of the sensor.

See illustrations below for examples of connecting a sensor to the galvanic isolation amplifier.



The table above shows recommended conductor sizes with respect to cable length for both three and five wire connections, based on copper conductors. Three wire connections will introduce a gain reduction of 5% and a  $\pm 1\%$  temperature dependence of gain over the range -40°C to +80°C for the cable temperature. (i.e. about -150 ppm/°C for the maximum lengths shown and less pro rata for shorter lengths.)

It should be noted that the maximum cable length, as specified in the sensor certification, takes **precedence** and **must not** be exceeded.

Positek® sensors are supplied with three core 0.25 mm² cable as standard, however five core 0.25 mm² cable can be supplied on request. The galvanic isolation amplifier is available as;

G005-\*\*\* for 'G' and 'H' prefix sensors X005-\*\*\* for 'E', 'M' and 'X' prefix sensors

<sup>&</sup>lt;sup>‡</sup>It is presumed that direct current flow is uniform across the cross-section of the wire, the galvanic isolation amplifier and sensor are a dc system.



© 256053



 $<sup>^{\</sup>dagger}$  R =  $\rho$ L/A  $\rho$  is the resistivity of the conductor ( $\Omega$ m) L is the length of conductor (m) A is the conductor cross-sectional area (m<sup>2</sup>).